Patterns of Tracing Software Structures and Dependencies

Uwe Zdun New Media Lab, Department of Information Systems Vienna University of Economics and BA, Austria zdun@acm.org

Tracing the structures and dependencies in existing, formal source documents, such as code or design specifications, or in the running software system is required for many different software engineering areas. Typical uses include reengineering tools, programming languages and language extensions, aspect composition frameworks, self documentation, and visualizations. There are many recurring techniques used to gather and manipulate the relevant trace information. This paper presents a pattern language covering common techniques in this area, as well as technology projections and known uses. The target audience of this paper are developers who want to develop new solution or modify an existing solution in one of the named software engineering areas, as well as developers who want to gain a deeper understanding of the internal workings of the software engineering tools and frameworks they use.

Introduction

Structure and Dependency Tracing Structure and dependency tracing primarily means to extract some knowledge from existing source documents of a software system or from the running system. Typical source documents are the source code, documentations, requirements specifications, and design documents. In this paper, we primarily deal with techniques that extract and manipulate information on static structures, such as pre-defined class graphs or class membership relationships, and dynamic structures, such as call graphs, from a software system.

There are different fields in which techniques for structure and dependency tracing are applied, including:

- *Software maintenance and reengineering* projects are often concerned with finding the structures and relationships in software systems. Typical maintenance and reengineering tasks (that should be supported) are architecture recovery, code analysis, refactoring, visualization, metrics computation, tracing dependencies, history analysis, consistency checking, finding systems' problems/hot spots, analysis of quality attributes, grouping, integration, and wrapping.
- *Development tools*, such as IDEs, performance analyzers, architecture visualizations, etc., also need to trace structures and dependencies in the source code.

- Programming language implementations and programming language extensions need to find existing structures and dependencies in the source code when parsing it. They also require knowledge of runtime structures for implementing a language runtime or support of high-level tasks such as reflection, traces, or message interception.
- Aspect composition frameworks are used inside of aspect languages and other aspectoriented solutions [KLM⁺97]: they find the structure and control flows to which the aspects are applied and introduce the aspects at these points. In [Zdu04] we discuss how the patterns presented in this paper are applied in a number of popular aspect composition frameworks, such as AspectJ [KHH+01], HyperJ [TOHS99], D [Lop97], ComposeJ [W⁺02], or JAC [PSDF01].
- Meta-object protocols and meta-level architectures require (runtime) structure information about their base-level objects in order to control them from the meta-level.
- Component gluing and configuration mechanisms provide some means to compose software components in a customized way, either statically at compile time (or load time) or dynamically at runtime. At the composition time, the component composition mechanisms requires a knowledge about the (current) architectural configuration.

Even though these application fields are quite diverse, many implementations are based on a set of common techniques for structure and dependency tracing. These are in focus of our pattern language. In the Known Uses section, following the pattern language, we illustrate these commonalities, when we discuss some concrete implementations from these application fields.

In all the application fields, listed above, tracing is needed, but it is not the main task. That is, in many projects it must be "cheap". In many situations developers, therefore, should search for existing implementations of the patterns that can be used or tailored to the particular problem task, before considering to implement the patterns from scratch.

We present a pattern language consisting of basic, technical patterns that provide successful solutions for implementing such techniques and tools. Important tasks of structure and dependency tracing, concerned in this paper and required in the application fields named above, are:

- extracting relevant structures and dependencies, the trace information, either from source documents or from the running system,
- modifying or adapting the system using the trace information (either statically in the source documents or dynamically in the running system),
- documenting missing architecture knowledge that is yet missing in the source documents, and
- providing an integrated extraction framework for trace information.

In this paper, we first explain what we mean with the term "trace information." Next we present an overview of the pattern language. Then we present the individual patterns. Finally we provide some as known uses examples.

Pattern Language Outline

Trace Information

Tracing structures and dependencies is mainly done by extracting *trace information*. On the basis of extracted trace information, adaptations or modifications of the system can be performed. In this section, we explain the term "trace information" in detail.

Example: Consider developing a web interface for a given, huge legacy system. To write suitable wrappers for the legacy system, at first, it is necessary to aquire an understanding of the overall system architecture. Next the relevant architecture fragments and their APIs have to be found.
 Web To find out which architecture fragments are relevant, we have to recover the features they realize. An understanding of the dependencies of these architecture fragments among each other is also required.

There are different sources of information. In the ideal case all required information is well documented. Requirement specifications or design documents may also provide useful information. In many legacy reengineering contexts, however, the code is the only (textual) basis of information. It is quite typical that legacy code that has evolved over a long time is neither well structured nor well documented.

In the context of tracing dependencies and working with views, redundancy of information cannot always be avoided and, if so, consistency has to be ensured. Manually finding dependencies that are neither explicit language relationships nor one-to-one correspondences is hard and error-prone. If information is collected from a legacy system, the consistency of this collected information has to be ensured as well.

Extracting As a solution, we can trace the structural dependencies and associated data automatically, either from existing electronic documents (like code, design documents, etc.), from additional documents, or from the running system. Trace information contains information on static structures, such as pre-defined class graphs or class membership relationships, and dynamic structures, such as call graphs.

To produce the trace information it might be necessary that developers markup missing dependencies and metadata (e.g. within one of the documents), but the actual extraction process should require no manual interference.

Documentation in separate documents is often forgotten during maintenance, and self documentation [Mey97] requires less discipline from developers. In other words, it is easier to maintain trace information sources that are part of or close to the program code than maintaining additional documentation artifacts. An example for trace information that is usually better handled in separate documents is history data (that is, information documenting dependencies in time). A typical way to derive history data is to compare the dependency graphs produced from different versions of the same source document. This information should be kept separated from the source document instances.

The patterns in the pattern language presented mainly provide means to document and automatically extract various kinds of trace information. Some of the patterns can also be used to manipulate this information. In this paper we do not deal with information that cannot be extracted directly from the structures of the system, such as logging information, warnings, error messages, memory structures, timing information, etc. Of course, there are applications where such other information need to be combined with trace information – but the other information must be extracted with other techniques than those documented in the patterns presented in this paper.

A Pattern Language for Extracting Trace Information

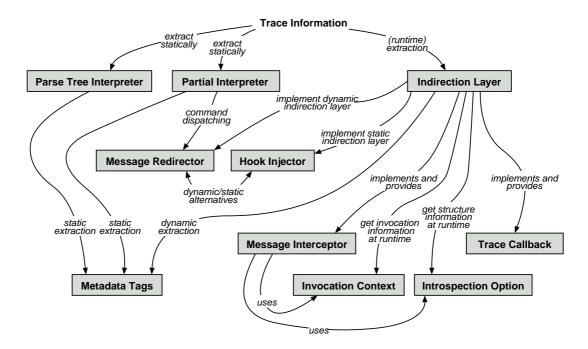
In this section, we provide short thumbnails for the patterns, give a pattern language map, and explain the pattern form.

The individual patterns in the pattern language are:

Thumbnails

Pattern

- PARSE TREE INTERPRETER uses a full-fledged parser for the used programming language and extracts or modifies static trace information from the parse tree.
- INDIRECTION LAYER hides a sub-system, component, or layer, and provides access to this sub-system, component, or layer using an indirection concept, such as an object system, a virtual machine abstraction, an interpretation mechanisms, or wrapping concept.
- TRACE CALLBACK provides a tracing mechanism for structures of an INDIRECTION LAYER, such as variable slots, operations, or objects. A TRACE CALLBACK can be dynamically added and removed by developers.
- MESSAGE REDIRECTOR can be used to implement a dynamic, object-oriented INDIRECTION LAYER: it redirects symbolic invocations to implementations. During the redirection, trace information can be extracted and operation invocations can be modified or adapted.
- HOOK INJECTORS implement a static INDIRECTION LAYER by injecting hook invocations into the existing program (either in the code, bytecode, or machine code). These hooks invoke operations for extracting, modifying, or adapting trace information.
- Message interceptors trace, adapt, or modify operation invocations in a dynamic and transparent fashion. They are typically invoked by a Message REDIRECTOR OF HOOK INJECTOR'S hooks.
- INTROSPECTION OPTIONS expose structural trace information from an INDIRECTION LAYER at runtime.
- INVOCATION CONTEXTS expose invocation-specific trace information.
- METADATA TAGS add missing trace information as embedded metadata elements.
- PARTIAL INTERPRETER provides a limited interpreter for a language to statically extract specific trace information.
- **Pattern Form** The form of our patterns is a variant of the Alexandrian form. Each pattern starts with a name. It is followed by the context of the pattern in the language. After that, the problem is described in bold face. Then in plain face, more problem details are given to illustrate the problem and the forces of the pattern, for instance, with one or more problem scenarios. Then, after the word "Therefore" follows the solution, again in bold face. A figure illustrating the pattern and an example of the solution come next. Finally, a discussion of variants, related pattern, and



In the pattern map the most important relationships of the patterns are represented by labeled arrows.

consequences ends the pattern description. SMALLCAPS font is used for internal patterns names, *emphasized* font for external patterns.

Parse Tree Interpreter

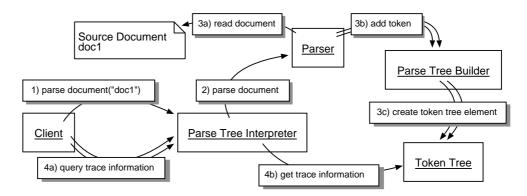
Context You want to extract trace information from a system, and perhaps modify the system using the trace information.

Problem Static trace information, as available from the code or other (formal) source documents, is required. A parser for the source document's language is available and can be reused, or it does not seem too much effort to write a (full) parser for the source documents' languages. But the relevant trace information still has to be extracted from parser's outputs and provided in suitable form to the application logic. How to extract (and possibly modify) these trace information?

ProblemConsider an architectural view of the class graph of a Java application should be created.DetailsTypical applications of a class graph are to calculate metrics or visualize the class graph. In
Java, all relevant information for this task is given in the source files. In particular, we have to
find all class definitions and class relationships in the source code somehow.

When you want to extract simple trace information from a source document, it might be enough to write a little parser that only finds this kind of trace information. As more requirements for trace information arise, often this little parser is not enough anymore. Writing a fullfledged parser (e.g. for a programming language) is a considerable effort. Often existing source language parsers are usable, but sometimes the output format is not (directly) suitable. In many cases, a client can directly use a parser's outputs and, for instance, interpret them as an event flow. The advantage of this is that the client has much control over trace information extraction. But when trace information extraction requires more complex, application-specific interpretation, the corresponding extraction code is tangled in the client. That means the client code gets more complex. It also means in many cases that the interpretation code in the client it is not reusable for other clients. If it is necessary to traverse or navigate through the trace information, flow-based output formats can be cumbersome to work with.

Solution Therefore: Parse the source language documents with the (given) source language parser and use its outputs to create a parse tree. Provide a suitable interface for tree traversal. Then use this interface to build an application-specific PARSE TREE INTERPRETER that offers operations to extract the required trace information. If trace information modification is required, the tree traversal interface additionally provides means to modify the parse tree elements and structure, and the PARSE TREE INTERPRETER offers operations to modify the trace information application-specifically.



A typical PARSE TREE INTERPRETER parses a source document and builds some knowledge representation of the trace information contained in the document. It also provides an application-specific API for querying the trace information.

Example Consider again you want to extract the Java class structure. Parsers for Java are available. Consider your parser creates a token stream, one token for each lexical element in the Java code. After a scanner has scanned the code for all tokens, a method nextToken of a tokenizer class extracts the next lexical token as a string.

In a token tree *builder* [GHJV94], this method is repetitiously called with a loop and all relevant statements are extracted. For each token containing a statement, the *builder* creates a new node for the parse tree. In case of a statement in which other statements can nest (like a class statement), we have to create all nested statements as child nodes. The *builder* can use existing tree and traversal API implementations (like a DOM [W3C00] tree).

The PARSE TREE INTERPRETER uses the parser and tree builder to create its internal parse tree representation. For clients it provides operations for extracting the Java class structure, such as getClasses, getSuperclass, or getInterfaces. Note that these operations provide application-specific interpretations of the trace information in the parse tree.

Discussion To build a PARSE TREE INTERPRETER the parser's output has to be converted into a tree representation. There are different parser outputs possible, such as token or event streams, parse trees, and others. Some tree-based parser outputs offer a suitable parse tree representation, others have to be converted. Token or event streams also have to be converted into a tree representation. If a conversion of the parsed data is necessary, we have to walk through the whole parsed data in the order of appearance in the source document, and call *factories* [GHJV94] or *builders* [GHJV94] for the targeted tree representation.

The pattern *parser/builder* [Ber96] reads in data from a stream and builds up a respective, generic object structure using a *factory* [GHJV94]. The pattern can be used for the parsing part of a PARSE TREE INTERPRETER if there is a need to interpret a raw data stream with a generic tree structure.

The parse tree representation should be "suitable," meaning that the tree's node structures should represent the language structure and that the offered tree traversal methods should support the application-specific requirements of the application effectively and efficiently:

- Regarding the tree's node structure, in case of a programming language, typically one node object per statement is created (it is also possible to create one node per lexical token, but this is usually overkill). Nested statements are represented as child nodes. Attributes of statements are represented as node object properties. Each node object type represented one kind of statement in the source language.
- Regarding the offered tree traversal methods the parse tree can either offer a tree traversal API to navigate through the tree and/or a *visitor* [GHJV94] that step-by-step visits all nodes of a (sub-)tree.

The interpretation step following the parsing step is implemented on the PARSE TREE INTER-PRETER class. This class uses the domain knowledge about the interpreted language and the required trace information to effectively and efficiently extract (and perhaps modify) the trace information. Note that different, application-specific PARSE TREE INTERPRETER classes can reuse the same parse tree and parser implementations.

If modification of data is supported, usually an operation to write the modifications back into the source language is supported. This can be done with a *visitor* that visits all elements of the tree and converts them into the source language format.

A PARSE TREE INTERPRETER avoids implementing a new parser for the source language. However, some existing parsers have very complex outputs, bugs, or other practical problems that cause more work than writing a simple PARTIAL INTERPRETER would cause. A PARSE TREE INTERPRETER can only extract information that are (statically) given in the source documents.

Indirection Layer

Context You want to extract trace information from a system or sub-system.

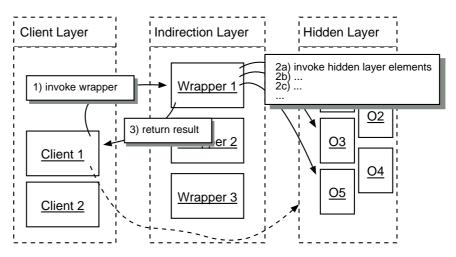
Problem Trace information can consist of information in electronic documents (such as the source code), but also of information derived from dynamic invocation data (and data flows). It is hard to integrate these two kinds of trace information, as the former is statically provided in the sources, whereas the later is obtained from the running system. How to gather and integrate all relevant static and dynamic trace information in a unique way?

Problem Consider extracting trace information from a large legacy system written in some (dialect of a) programming language. The straightforward solution is to write a PARSE TREE INTERPRETER for the programming language that statically extracts the information from the code. But this requires a working parser for that language. If no parser is available, it can be a complex, but not very challenging, task to write a suitable parser. This work is also annoying as it has been done already for the compiler or interpreter of the language (which is often not available in source code).

Static information, as contained in the program text, may not be the only required trace information. Consider you also require dynamic invocation data, call graphs, or other runtime trace information. Obviously, scanning the program text is not enough in such cases.

If more than one type of trace information is extracted, these information have to be integrated. To ease development of trace information extraction tools, one consistent API should be provided for all kinds of trace information, instead of a specific interface for each kind of trace information.

Solution Therefore: Provide an INDIRECTION LAYER between the application logic and the instruction set of the (sub-)system that should be traced. The general term "instruction set" can refer to a whole programming language, but it can also refer to the public interface of a used component, sub-system, or *layer*. The INDIRECTION LAYER wraps all accesses to the relevant (sub-)system and should not be bypassed. In this INDIRECTION LAYER provide custom hooks to extract the relevant trace information.



A simple INDIRECTION LAYER consists of a set of wrappers. The client only access the wrappers to interact with the *layer* hidden behind the INDIRECTION LAYER. The INDIRECTION LAYER objects handle the complete interaction with the elements of the hidden *layer*.

Example Consider again that you want to extract the dynamic structure and invocation information of a legacy system. At first, you should search for an existing INDIRECTION LAYER that can be used: for instance, a public interface layer or a remoting layer are good places to look for. This only makes sense, if it is possible to change this layer's implementation. If no appropriate INDIRECTION LAYER can be used, simply implement an INDIRECTION LAYER consisting of a set of wrapper objects for all operations of the legacy system that are called from within the application logic layer. This task is usually not too much work because in many cases it can be automated and/or

it is necessary anyway. For instance, if the goal of your project is reengineering to the web, the web interface requires some public interface for the legacy system. This public interface can also be used for indirections.

Once you have found or built an INDIRECTION LAYER, trace all methods invoking the legacy system. The traces can be evaluated on-the-fly or logged (and evaluated later on). Required structure information is often maintained within the INDIRECTION LAYER and can be queried using INTROSPECTION OPTIONS. For instance, for each open session the INDIRECTION LAYER will contain a session object. An INTROSPECTION OPTION on the session manager can return the list of all session objects. If this information is needed, but not maintained in the INDIRECTION LAYER, it can be obtained by tracing the operation invocations for creating and destroying session objects.

Discussion An INDIRECTION LAYER wraps a relevant (sub-)set of the language's instruction set with objects. This language can be a simple public interface of a component or even a full programming language implementation. The INDIRECTION LAYER objects may be simple wrappers, just forwarding messages, or may implement more sophisticated behavior. The application logic uses this INDI-RECTION LAYER'S objects instead of the original instruction set. Thus all calls can be traced here. The use of an INDIRECTION LAYER remains hidden for clients, as they use the ordinary interfaces of the application logic.

An INDIRECTION LAYER is available in many systems, even though it is not provided explicitly for trace information extractions. Consider the following examples:

- A scripting language (implemented in C++) is an INDIRECTION LAYER, as it wraps the instruction of its own implementation language (here: C++) with new script commands that are solely used by the application objects in the scripts.
- A set of wrappers providing access to a legacy system also implement an INDIRECTION LAYER, if these wrappers hide a conceptual subsystem completely and the INDIRECTION LAYER is not bypassed by application logic objects.
- A middleware can be used as a distributed INDIRECTION LAYER. All invocation to *remote objects* [VKZ02] have to pass a *client proxies* [VKZ02] on client side and an *invoker* [VKZ02] on server side. With access to the middleware structures one can indirect all messages either on client side or server side.
- An INDIRECTION LAYER object can be seen as a meta-object for the application logic objects. An INDIRECTION LAYER can implement a meta-object protocol [KdRB91], but it does not have to.
- A virtual machine is a low-level indirection layer that indirects byte-code instructions into machine-code instructions.

An INDIRECTION LAYER can trace all invocations sent from application logic objects to the subsystem behind the INDIRECTION LAYER. It can also trace structure information, either by deducing them from the calls (e.g. observing object interactions to find out class relations) or by using reflection or INTROSPECTION OPTIONS.

Of course, for a given INDIRECTION LAYER hook invocations for gathering trace information can simply be added by hand into the code of the INDIRECTION LAYER. There are various solutions for automating trace information extraction from an INDIRECTION LAYER:

- A TRACE CALLBACK invokes a callback whenever a certain runtime structure provided by the INDIRECTION LAYER (as for instance an operation, object, or variable) is accessed. TRACE CALLBACK mechanisms are part of the INDIRECTION LAYER implementation.
- Message redirectors can be used to implement dynamic, object-oriented indirection LAYERS: all invocations sent to the indirection LAYER have to pass the MESSAGE REDIRECTOR. It can thus be used to extract trace information for the invocations, either hard-coded or using MESSAGE INTERCEPTORS.
- A HOOK INJECTOR can be used for automatic insertion of callback hooks into a given program text. It can be used to add a callback to each operation of the INDIRECTION LAYER code that invokes a method of the hidden subsystem.

INDIRECTION LAYER is a generalization for patterns wrapping an implementation layer with a symbolic language, such as *object system layer* [GNZ00b], *microkernel* [BMR⁺96], *virtual machine* [GMSM00], *interpreter* [GHJV94], and others. Note that these patterns are used in many systems, often for other purposes than tracing structures or dependencies. Thus, if an existing INDIRECTION LAYER is accessible, it can be (re-)used for extracting trace information.

INDIRECTION LAYERS can be built in the programming language of the application logic, but also in any other language that can be integrated with the application logic language.

With an INDIRECTION LAYER the trace information can be extracted from the running system. Usually monitoring can be turned on and off; thus the penalties of observing trace information can be avoided in operational mode. To a certain extent structure information can be deduced as well, e.g. with INTROSPECTION OPTIONS. However, the indirection causes a performance decrease and structures built for indirecting consume memory.

In many cases an existing INDIRECTION LAYER can be extended to support extracting trace information (for instance in interpreted languages, the interpreter can be extended). But sometimes there is no INDIRECTION LAYER or it is not accessible (for instance a closed virtual machine). Then an additional INDIRECTION LAYER has to be built. Using this additional INDIRECTION LAYER might imply a change in the programming model of the application logic objects.

deallocation, and access of variable slots. You want to implement an automatic persistence

Trace Callback

Context You are using an INDIRECTION LAYER and you want to extract trace information from the running program.
 Problem You want to trace one or more specific structures of the runtime system. It is not enough to interpret the source document texts, the program has to be executed and analyzed at runtime. As runtime structures can change dynamically, it might not be known until runtime which structures are to be traced. You want to avoid larger performance penalties due to tracing. How to trace specific runtime structures generically and dynamically?
 Problem Consider you are using a component that implements dynamic variable slots for objects in your programming language – that is, variables that can be added and removed at runtime to any object. This component adds a slot table to each object, and handles memory allocation,

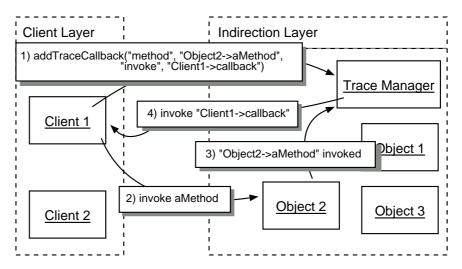
mechanism for application objects that use this component. That means you have to trace all variable accesses to persistent variables used within these objects. The persistence mechanism should be transparent to application logic objects and to the dynamic variable slots component. It should be possible to dynamically add persistence tracing for new variable slots, and if a slot is deleted, persistence tracing should stop.

Besides variable accesses, other elements of the INDIRECTION LAYER may require a similar lowlevel observation of runtime elements, such as specific methods, objects, commands, or any other structure of the runtime system.

Such low-level tracing can be done by inserting trace invocations in the respective code, wherever the traced element is accessed. But usually this solution produces tangled and complex code as a result.

The client may need to specify – at runtime – which structures are traced, for instance, to minimize the performance impact of tracing. This can hardly be done with a hard-coded solution. An *observer* [GHJV94] may be a solution for this problem. But typical *observers* are not used as low-level traces for specific structures only, and the observed classes have to be prepared for observation, what is not always possible.

Solution Therefore: Provide a TRACE CALLBACK interface to an INDIRECTION LAYER and access the structures to be traced via the INDIRECTION LAYER only. With this interface one can dynamically add or remove a TRACE CALLBACK for a specific runtime structure of the INDIRECTION LAYER. When adding or removing a TRACE CALLBACK, the developer specifies the type of the traced runtime structure, the callback event, and a callback operation. The callback operation is a user-defined operation handling the callback event. Whenever the callback event happens for the specified runtime structure, the callback operation is executed by the INDIRECTION LAYER implementation automatically.



A TRACE CALLBACK is typically part of an INDIRECTION LAYER. Clients can register callback operations for certain events, as for instance a method invocation. The INDIRECTION LAYER supports a mechanism to automatically invoke the registered TRACE CALLBACK, when the respective event occurs.

Example Consider again you want to add a persistence mechanism to a given application logic layer transparently. The INDIRECTION LAYER SUPPORTS variable slots. TRACE CALLBACKS for these slots

are required. To the INDIRECTION LAYER class that manages TRACE CALLBACKS, we can add the respective operations for adding and removing TRACE CALLBACKS:

```
void addTraceCallback (String type, String ID, String event, Method traceMethod) {...}
void removeTraceCallback (String type, String ID, String event) {...}
```

For each persistent variable you can add a TRACE CALLBACK for the "write" event. Regardless whether the variable is accessed with an operator or with an operation, you can be sure to trace all accesses of variables, as the TRACE CALLBACK is rooted in the INDIRECTION LAYER. The TRACE CALLBACK operation is used to write the new variable value into the database.

First, it is required to write a TRACE CALLBACK operation handling the persistence tracing (e.g. in a class PersistenceTracer):

```
void persistenceVarTrace (String identifier, String type, String event) {...}
```

Now a specific variable "a" can be traced with this operation:

```
Method meth = null;
try {
  Class cls = Class.forName("PersistenceTracer");
  meth = cls.getMethod("persistenceVarTrace", null);
  varSlotLayer.addTraceCallback("variable", "a", "write", meth);
...
```

This solution assumes that the developer specifies the persistent variables and triggers reloading them upon next application startup. If all variable slots should be persistent in the application logic, you can automate setting up traces and reloading: set up a TRACE CALLBACK for the operation that is used for creating variable slots. Whenever a new variable slot is created in the application logic, the TRACE CALLBACK is invoked. It first checks the database for an existing persistent value and possibly reloads it. Then it automatically sets up the variable trace for that particular variable so that further changes are also persistent.

Discussion The TRACE CALLBACK mechanism is directly invoked from within the implementation of the traced runtime structure in the INDIRECTION LAYER. That is, callback hooks are placed into the component implementing or wrapping the traced runtime structure. These hooks raise callback events.

For each traced runtime structure the INDIRECTION LAYER SUPPORTS lists of registered TRACE CALL-BACKS, one list for each supported callback event. There are different kinds of callback events:

- for a variable slot typical callback event are: access, write, delete, and read;
- for an object typical callback event are: access and destroy;
- for an operation typical callback event are: invoke, enter, and leave.

TRACE CALLBACKS are registered for individual runtime structure using its identifier (such as the variable name for a particular variable). When a callback event of a traced runtime structure is raised, it is checked whether there is a TRACE CALLBACK registered for the identifier of the runtime structure that caused the event to be raised. If so, the TRACE CALLBACK's operation is executed.

All TRACE CALLBACK operations are of a specific callback operation type. This operation type's parameters are the identifier(s) of the traced runtime structure, the callback type, and the callback event. Callback operations are provided by the developer when adding the TRACE CALLBACK.

Besides adding TRACE CALLBACKS, the TRACE CALLBACK interface of the INDIRECTION LAYER also supports deleting a TRACE CALLBACK at runtime. In many cases there is also an INTROSPECTION OPTION for querying the TRACE CALLBACKS. It returns the list of TRACE CALLBACKS registered for a particular structure and event. A TRACE CALLBACK is a low-level mechanism for gathering dynamic structures dynamically, and it is transparent to the application logic objects. However, it has to be coded into the INDIRECTION LAYER and adds a slight performance overhead.

Message Redirector

Context You want to build an object-oriented INDIRECTION LAYER.

Problem An INDIRECTION LAYER essentially is an intermediate layer between the application logic and a hidden subsystem. In object-oriented systems that means it intercepts and adapts all individual messages that are sent from the application logic to the hidden subsystem. How to get control over the message flow in an object-oriented system so that we can at least trace (and modify) all messages and their results?

ProblemConsider you are using a dynamic component loader in a mainstream language, such as Java
or C++, and want to allow customization of these components by non-programmers. Pure
parameterization is not enough, but you have to expose a few control structures, such as if
conditions, and provide some functionalities of your component framework. For instance, it
should be possible to query the runtime environment (such as which operating system is used)
and customize which components are dynamically loaded in which order. Somehow the user
customizations have to be specified in a way understandable for users, and then be transformed
into the proper invocations.

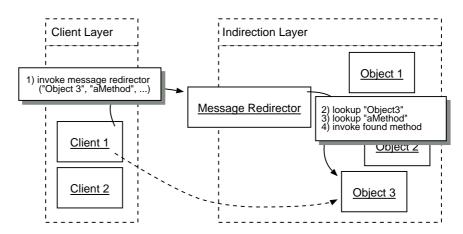
This can be done with an INDIRECTION LAYER with the users' customizations as application logic. The dynamic component loader is wrapped behind the INDIRECTION LAYER. The problem is how to transform all messages properly into programming language invocations.

Note that one customization option may have influences on multiple INDIRECTION LAYER objects. Implementing one orthogonal aspect as code tangled within multiple implementation classes is tedious, and it is error-prone if changes to these scattered code fragments have to be made [Lop97, KLM⁺97]. Hook INJECTOR provides a solution in static environments, but as some customization options have to be evaluated at runtime, this compile-time approach for building an INDIRECTION LAYER does not work here. Tangled aspects can also be added as TRACE CALLBACKS, but as every possible message sent to the INDIRECTION LAYER should be customizable, TRACE CALLBACKS are tedious to apply because a huge number of TRACE CALLBACKS would be necessary.

Some languages provide means to implement INDIRECTION LAYERS for their instructions, others not. If the language does not implement the INDIRECTION LAYER natively, we have to gain a control over the message flow. This control over the message flow should be transparent to the developers of the customization script.

The application logic layer may use a different syntax than the INDIRECTION LAYER'S implementation language. This means, individual instructions are provided in a script written in the application logic layer's syntax, and this script should be evaluated by the INDIRECTION LAYER.

Solution Therefore: Provide a MESSAGE REDIRECTOR as a *facade* to the INDIRECTION LAYER. Each object and method in the INDIRECTION LAYER is registered with a MESSAGE REDIRECTOR. Application layer objects do not access INDIRECTION LAYER objects directly, but send symbolic (e.g. string-based) invocations to the MESSAGE REDIRECTOR. The MESSAGE REDIRECTOR dispatches these invocations to the respective method and object.



A MESSAGE REDIRECTOR is a *facade* to the INDIRECTION LAYER. All invocation have to pass it, thus it has complete control over the message flow to (and through) the INDIRECTION LAYER.

Example Consider again building a little domain-specific customization language for a dynamic component loader. We provide an INDIRECTION LAYER that wraps all interface methods of the dynamic component loader. Instead of accessing the operations of the INDIRECTION LAYER directly, we use an operation eval of a MESSAGE REDIRECTOR. eval is applied to interpret the configuration invocations for different components (that are loaded from disk). For instance the following program checks for the operating system type (provided as an INTROSPECTION OPTION) and loads either an emulator broadcast client component for the PC or it loads the broadcast client when working on a settop box:

```
result = messageRedirector.eval("Runtime info ostype");
if (result == OK) {
   String ostype = messageRedirector.getResult();
   if (ostype.equals("PC") {
      messageRedirector.eval("Component require BroadcastEmulator");
   } else if (ostype.equals("SettopBox") {
      messageRedirector.eval("Component require Broadcast");
   }
}
```

Each MESSAGE REDIRECTOR invocation contains the object ID of an INDIRECTION LAYER object, followed by the method name, and a set of arguments. The INDIRECTION LAYER objects are registered in the MESSAGE REDIRECTOR. In the example, it looks up the objects for Runtime and Component, and invokes the given method names with the given arguments.

Discussion A MESSAGE REDIRECTOR implicitly builds a language with its symbolic instruction set. This

can be a domain-specific set of a few instructions, or it can be a full-fledged programming language. The objects in the application logic layer use this language.

For each language element there is one or more INDIRECTION LAYER object(s) responsible for implementing it. The MESSAGE REDIRECTOR is responsible for parsing the language instructions and dispatching them to the responsible INDIRECTION LAYER object and method. The client object might be a *command* [GHJV94] that is invokes the MESSAGE REDIRECTOR.

A MESSAGE REDIRECTOR often provides hooks for applying MESSAGE INTERCEPTORS. That is, the developers can register MESSAGE INTERCEPTORS as callbacks that are then called before, after, or instead-of the originally invoked operation automatically.

MESSAGE REDIRECTOR can be used as a dynamic, object-oriented variant for implementing a custom INDIRECTION LAYER. Some (interpreted) programming languages already provide an extensible MESSAGE REDIRECTOR. A custom-built MESSAGE REDIRECTOR is used if the language does not offer redirections natively.

Note that in many scenarios MESSAGE REDIRECTORS are already in the system for other purposes and can be used; for example:

- A distributed object framework has to invoke *remote objects* [VKZ02] on server side. The responsible *invoker* [VKZ02] on server side can be implemented as a MESSAGE REDI-RECTOR.
- Object-oriented scripting languages implement a MESSAGE REDIRECTOR between script and scripting language implementation.
- Customization or configuration parameters are often written in a little language (for instance using a markup language like XML). The object-oriented interpretation is done with a MESSAGE REDIRECTOR.
- Domain-specific languages can also be implemented with a MESSAGE REDIRECTOR.

A MESSAGE REDIRECTOR bundles all incoming calls from a (set of) client(s). It is often a *facade* [GHJV94] for the indirection layer. Extraction of trace information, message modifications, and message adaptations are transparent for clients. A MESSAGE REDIRECTOR can provide a language for application developers; then it is usually not visible to application developers. However, if a MESSAGE REDIRECTOR is used in parallel with ordinary operation invocations, two different styles of operation invocations are used. Building a complete language (including control structures) with the MESSAGE REDIRECTOR can turn out to be a non-trivial effort. Even though MESSAGE REDIRECTORs can be implemented quite efficiently, all MESSAGE REDIRECTORs consume additional computation time. In cases where these issues are a problem, a HOOK INJECTOR can be used as a static alternative.

The MESSAGE REDIRECTOR pattern is also documented in [GNZ01].

Hook Injector

Context You want to implement an INDIRECTION LAYER.

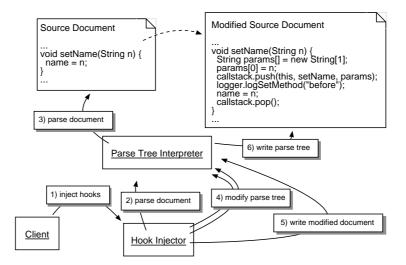
Problem Tracing or behavior modification is required for a (sub-)system. This can be done with an INDIRECTION LAYER. But you do not want the tracing implementation to require changes of the (sub-)system or its clients, as in the pattern MESSAGE REDIRECTOR. Also, trace code and application logic code should not be tangled. Efficiency of traces is more important than (runtime) flexibility of traces. How to trace (or modify) specific messages for a (sub-) system transparently?

ProblemConsider you want to implement an aspect that should log any invocation to a method starting
with the string set or get, say, to calculate metrics based on variable accesses with getter/setter
methods. If a MESSAGE REDIRECTOR is used, one would have to trace all invocations in the system
and check whether the method name starts with get or set. This implies a larger performance
impact. However, it is statically known in advance which methods are getter/setter methods;
thus the expensive string comparison should not be applied for all invocations at runtime.

Besides performance issues, there is also the conceptual problem that MESSAGE REDIRECTOR invocations might look different than ordinary invocations in the base language, because the symbolic messages are, for instance, encoded in strings. This might be undesired as well.

A solution to this problem should be straightforward to implement. Especially, the trace code should not be hard-coded into the application classes. Changing such tangled code is tedious and error-prone [Lop97, KLM⁺97]. In operational mode metrics calculation should be turned off completely.

Solution Therefore: Use a parser for the base language and let a HOOK INJECTOR inject the indirection hooks directly into the parse tree (for instance with a PARSE TREE INTERPRETER). Either write a custom compiler to directly create machine code or byte code, or, as a simpler alternative, produce a new program in the base language with the injected indirection hooks. Then let this program be compiled or interpreted, instead of the original program. Semantically the new code is equivalent to the original code, with exception of the injected hooks for extracting or modifying the relevant operation invocations.



A HOOK INJECTOR injects hooks by parsing a document, modifying its representation in memory (here: a parse tree), and by writing the modified source document back. This document is then interpreted or compiled, instead of the original source document.

Example Consider again you want to log getter and setter methods using an aspect. Once a hook operation for the logging task is implemented, we have to enter the hook into all methods in the system starting with get or set. The developer has to specify the injection rule, such as: INSERT BEFORE void * set*(*) logger.logSetMethod;

This rule lets the HOOK INJECTOR inject an invocation to the operation logSetMethod of the object logger at the beginning of all methods starting with set (of any class and with any arguments). For instance, the method setName:

```
void setName(String n) {
  name = n;
}
is transformed into:
Logger logger;
CallStack callstack;
...
void setName(String n) {
  String params[] = new String[1];
  params[0] = n;
  callstack.push(this, setName, params);
  logger.logSetMethod("before");
  name = n;
  callstack.pop();
}
```

The HOOK INJECTOR USES A PARSE TREE INTERPRETER to search all method nodes in the parse tree, and checks whether the method name starts with set. Additionally, we have to add the Logger class (and logger object instantiation) to the existing code base.

All injection is done automatically by a code generator. Thus new getter and setter methods can be written, and it is ensured that they are logged after the hook injector has run again. In operational mode the system is compiled without running the hook injector; thus operation logging is automatically removed from the system.

Discussion Providing hooks means to add invocations into given code, for instance, at the beginning and end of each traced operation. These hooks invoke some instance that is responsible for interpreting them at runtime (when the operation containing the hook is invoked). This instance can be of any custom type, but usually it is a generic hook interpretation mechanisms, such as a TRACE CALLBACK or an *observer* [GHJV94].

This hook interpretation mechanisms needs to find out which method of which object was called with which parameters. The hook can provide this information as an INVOCATION CONTEXT.

A HOOK INJECTOR only provides static message indirection. Note that in dynamic languages limited dynamics are possible: we can dynamically inject new invocations for instance into a method body and use this modified method then. However, frequent changes are hard to implement this way, as we may have to delete old indirection hooks, before we can add new ones. Thus we would have to parse the method body again for each change, and recognize the indirection hooks in this code.

For both, static and dynamic variants, it is in general simpler to apply HOOK INJECTOR always on "clean" code without injected hooks, as finding existing hooks in the code (from previous hook injections) is tedious. This has the disadvantage that the HOOK INJECTOR must be applied after each change of the code or the injected hooks.

A HOOK INJECTOR can use a PARSE TREE INTERPRETER OF PARTIAL INTERPRETER to find the relevant places for hook injection in the program text. It adds a high-level API for specifying the insertion spots, for instance, using rules in regular expression style.

The HOOK INJECTOR pattern can be very efficient in certain cases where a dynamic MESSAGE REDIRECTOR is relatively inefficient, for instance, if an indirection condition can be statically pre-evaluated. The pattern also avoids the potential problem of MESSAGE REDIRECTORS to require another style of calling methods. However, often an additional parser and/or compiler is required. Dynamics are usually not provided (or very limited). It depends on the application case whether it is more work to implement a HOOK INJECTOR or a MESSAGE REDIRECTOR. Developers must be careful that manipulations performed by a HOOK INJECTOR do not interfere with verifications performed by a compiler or virtual machine.

Message Interceptor

Context You are using an INDIRECTION LAYER and want to trace, modify, or adapt some program behavior.

Problem Controlling the message flow in an INDIRECTION LAYER can be done either with MESSAGE REDIRECTOR OF HOOK INJECTOR. These patterns provide only low-level support for tracing, modifying, or adapting of message invocations; that is, these tasks have to be hard-coded into the MESSAGE REDIRECTOR or hook implementations. This solution does not provide dynamic composition, extensibility, refinement, or reuse of message traces. How to express dynamic message traces, modifications, or adaptations as first-class entities of the INDI-

RECTION LAYER?

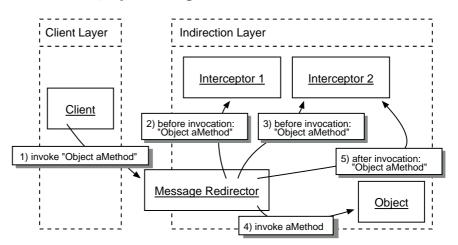
ProblemConsider you want to write a dynamic trace tool for messages. A user can specify in a GUIDetailswhich operations should be traced and from then on these should be logged in a logging text
area. At runtime, operations to be logged can be added and removed with immediate effect.
This should work for any operation passing the INDIRECTION LAYER.

Using a HOOK INJECTOR would not work here because it cannot dynamically add and remove hooks. When injecting TRACE CALLBACKS, to a certain extent the trace operations can be reused. However, you have to bloat the code of all operations in your INDIRECTION LAYER with TRACE CALLBACK invocations. Both solutions are only for handling specific messages, whereas the problem scenario potentially requires all messages in the system.

Thus an unnecessary high number of injected hooks or TRACE CALLBACKS is used. Logically only one behavior for all messages is required. The developer of the trace tool should be able to handle the concern "tracing messages" as one reusable (and refineable) entity.

Solving the problem with a MESSAGE REDIRECTOR would mean that you simply have to check in the dispatch operation of the MESSAGE REDIRECTOR for the respective method names. But here we face the problem that we require some mechanism to change the MESSAGE REDIRECTOR behavior at runtime so that it traces the operations dynamically, as specified by the user in the GUI.

Solution Therefore: Let MESSAGE INTERCEPTORS be invoked for standardized invocation events observable in an INDIRECTION LAYER, such as "before" a method invocation, "after" a method invocation, or "instead-of" invoking a method. This can be done with a callback mechanism built into the INDIRECTION LAYER. The callback mechanism can be triggered either by a MESSAGE REDIRECTOR or the hooks of a HOOK INJECTOR. Optionally a MESSAGE INTERCEPTOR can specify conditions to be evaluated when the invocation event happens, and it is only executed, if the condition is true. Let the MESSAGE INTERCEPTORs be dynamically composed with the invoked classes/objects and operations.



Two MESSAGE INTERCEPTORS are registered as "before interceptors" and are thus invoked before the actually invoked method. One of these MESSAGE INTERCEPTORS is also registered as an "after interceptor." Thus it is also invoked after the method invocation returns.

Example Consider again implementing a dynamic message trace tool. If a MESSAGE REDIRECTOR is supported in the system and it allows for registering MESSAGE INTERCEPTORS, we can add the interceptor object for each operation name selected in the GUI by the user:

```
Interceptor traceInterceptor = getInterceptorObject("traceInterceptor");
traceInterceptor.removeFromAllClasses();
String[] classMethodNames = getClassMethodsFromGUI();
for (int i = 0; i < classMethodNames.length; i+=2) {
    InterceptorList il =
        messageRedirector.getInterceptorList(classMethodNames[i], classMethodNames[i+1]);
    il.setInterceptor(traceInterceptor);
}
```

In the example the traceInterceptor is first removed from all interceptor lists and then added to all specified classes' methods. Thus these methods are intercepted by the traceInterceptor whenever they are called. The traceInterceptor is an ordinary object which implements the before, after, and/or instead-of behavior in respective methods.

- **Discussion** A MESSAGE INTERCEPTOR needs to be invoked by the method invocation mechanism of the INDI-RECTION LAYER. This can be done by one of the message indirection patterns, MESSAGE REDIREC-TOR OF HOOK INJECTOR:
 - A MESSAGE REDIRECTOR checks before and after it invokes a method for registered MESSAGE INTERCEPTORS. If there are some, it invokes them appropriately.
 - A HOOK INJECTOR can simply add invocations to MESSAGE INTERCEPTORS into the code. But if the MESSAGE INTERCEPTORS are invoked directly by the hooks, the message interception cannot be composed dynamically. Thus a better solution is to let each hook call a central registry instance and let this registry check for MESSAGE INTERCEPTORS. Note that this registry can be implemented with a MESSAGE REDIRECTOR that is solely used for handling MESSAGE INTERCEPTORS.

There are different typical types of MESSAGE INTERCEPTORS:

- A "before" MESSAGE INTERCEPTOR forwards the invocation to the original receiver, after it has handled it.
- An "after" MESSAGE INTERCEPTOR is executed after the original receiver and can handle the result before it is passed back to the invoker.
- An "instead-of" MESSAGE INTERCEPTOR handles the message instead of the original receiver.

Somewhere the information has to be stored which methods are intercepted (for which event). If there is access to the relevant entities, this information can be stored within the objects (or classes) of the operations to be intercepted. It can also be stored by a central registry (e.g. implemented in the MESSAGE REDIRECTOR).

Consider a system with n interceptors. If always all messages would be intercepted, each invocation would result in n + 1 invocations. This is a considerable performance overhead for interception. It is avoided by executing MESSAGE INTERCEPTORS conditionally. That is, a

MESSAGE INTERCEPTOR is only invoked, if specific conditions are true. A typical condition is that the message interceptor is only applied for operations with a specific name of a specific class. In some systems, the developer can specify a condition expression to be evaluated before the MESSAGE INTERCEPTOR is invoked.

Also, to avoid recursive interceptions (causing a performance decrease and the problem of endless loops), invocations to interceptors should not be intercepted (by the same interceptor).

The MESSAGE INTERCEPTOR itself can be implemented using many different programming language abstractions, such as objects, classes, or methods. Message interceptors can also be provided as new constructs that are not supported natively by the used programming language. The later alternative has the disadvantage that either the language has to be extended or a pre-compiler has to be written that translates the new constructs into the native language code.

In a MESSAGE INTERCEPTOR we often need information to discriminate calls. INVOCATION CONTEXTS can be used to find out the relevant per-invocation information. INTROSPECTION OPTIONS are useful to obtain the system's structures and dependencies.

A MESSAGE INTERCEPTOR provides controlling behavior for messages. It is transparent for caller and callee. Message interceptors can be attached and detached dynamically. However, applying a Message interceptor costs performance. For implementing a Message interceptor access to an indirection mechanism is required.

Some variants of this pattern are already documented, including distributed *interceptors* [SSRB00], *before/after interceptors* [GZ02], and *invocation interceptors* [VKZ02].

Introspection Option

Context You want to extract architectural structures as trace information from a software system.

Problem Many architectural structures and dependencies of a software system are needed while it runs (either by an external tool, by the software system itself, or both). These structures and dependencies include dynamic structures (that can change at runtime) as well as static structures (that are defined at compile time and do not change at runtime). But in most programming languages there is no integrated and extensible way to obtain this information at runtime. How to gather and provide such information?

ProblemConsider obtaining structures and dependencies of a software system written in Java. Struc-
tures and dependencies of a software system are all those information pieces that do not change
for each invocation.

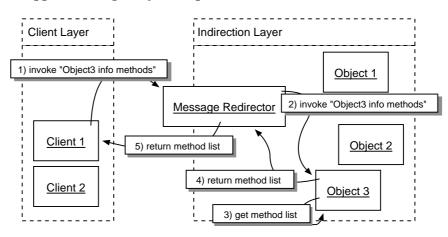
The distinction between dynamic and static structures depends on the programming language used. For instance, in Java the instance list of a class is a dynamic architectural structure, whereas information, such as class structure, operation names, and signatures, are static architectural structures. In other languages all this information represents dynamic architectural structures.

Static structure information could be added to a given program as special metadata fields. The programmer would have to add the same information twice to the code, once as a programming language construct and once for documenting the trace information. But to maintain the same

information in parallel by hand is tedious and a waste of memory.

When trace information should be collect, in hand-built solutions, we often have to live with naming conventions (and their violation), such as using special getter/setter methods. Where possible, this should be avoided.

Solution Therefore: Offer INTROSPECTION OPTIONS for each interesting architectural element of the INDIRECTION LAYER. This can be done because all messages that are creating or changing structures or dependencies have to pass the INDIRECTION LAYER. Provide a simple extension API for adding new, domain-specific INTROSPECTION OPTIONS. INTROSPECTION OPTIONS are implemented within the INDIRECTION LAYER, not the application logic layer. It should be possible for application logic objects to provide new INTROSPECTION OPTIONS.



The methods INTROSPECTION OPTION is queried by a client. First, the info method has to be dispatched for Object3. Each INDIRECTION LAYER object implements the INTROSPECTION OPTIONS interface; thus, it can be queried for its method list.

Example Consider again obtaining structure and dependency information in Java. At runtime Java uses its virtual machine as an indirection layer for its bytecode. The Java reflection API implements some INTROSPECTION OPTIONS for the class structures. These are extracted from the state of the virtual machine. For instance, the following code obtains the class of object o and iterates over the methods of this class:

```
Class c = o.getClass();
Method[] theMethods = c.getMethods();
for (int i = 0; i < theMethods.length; i++) {
   String methodString = theMethods[i].getName();
   ...
}
```

A limitation of this reflection API is that it cannot be extended with new structures. To resolve this problem we can use a specific operation for bundling all INTROSPECTION OPTIONS. This operation is defined on a superclass for all INDIRECTION LAYER objects. It uses a string-based interface for providing the INTROSPECTION OPTIONS:

```
String[] info(String optionName) {
    if (optionName.equals("methods")) {
        return infoMethods();
    } else if (optionName.equals("variables")) {
    }
}
```

```
return infoVars();
...
```

Sub-classes (e.g. in the application logic) can overload this operation and provide new INTRO-SPECTION OPTIONS. If the sub-class operation is not able to resolve an INTROSPECTION OPTION, it invokes the info operation of its superclass.

Discussion INTROSPECTION OPTIONS are conceptually coupled with the structures they represent. For instance, one can ask the system which classes it consists of, a class which methods it contains, and a method which parameters it has. Therefore, INTROSPECTION OPTIONS should be added as operations to the classes of the INDIRECTION LAYER representing a particular structure.

If it is not possible to change a structure that should offer INTROSPECTION OPTIONS, a MESSAGE INTERCEPTOR (together with MESSAGE REDIRECTOR OF HOOK INJECTOR) can be used to intercept invocations to INTROSPECTION OPTIONS and handle them on its own. The MESSAGE INTERCEPTOR is then used to simulate the introspective behavior.

INTROSPECTION OPTIONS are always offering introspective information at runtime. Still they can be given for static structures and dynamic structures. In case of dynamic structures, it has to be ensured that the INTROSPECTION OPTION reflects the current state of the architecture. This can be done by calculating the INTROSPECTION OPTION on-the-fly. Or the INTROSPECTION OPTION is cached in the INDIRECTION LAYER. Then we have to invalidate the respective INTROSPECTION OPTION in the cache when the dynamic architecture element changes.

INTROSPECTION OPTIONS are bound to structures and thus should not be used for per-invocation information. These can be extracted with an INVOCATION CONTEXTS which are created per method invocation.

The *reflection* pattern [Bus96] implements a variant of INTROSPECTION OPTIONS that uses a special meta-object type for the introspective information.

INTROSPECTION OPTIONS provide one unified API for querying structural information. This information is extracted from the INDIRECTION LAYER, and thus, it has to be maintained only once. However, providing such information statically (e.g. as metadata), instead of dynamic lookup, is usually faster. This problem can be avoided by caching INTROSPECTION OPTIONS after the first lookup.

Invocation Context

- **Context** You want to extract invocation information, such as which method has called which other method, as trace information from a software system.
- **Problem** Invocation information are useful for building call graphs and evaluating metrics automatically at runtime. They are also important for object-oriented adaptations that rely on message exchanges: the invoked method requires the information which entity has invoked it. The invoking method should not have to provide the invocation information as a parameter, because this solution is cumbersome and may result in interface incompatibilities. How to obtain the invocation information from inside of an invoked method or a wrapper method without changing its interface?

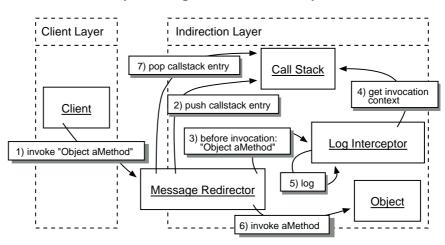
ProblemConsider you have added hooks for logging getter and setter operations with a HOOK INJECTOR.DetailsThe hook operations need to find out the original operation's name (into which the hook is placed) and the invoked object's ID.

Typical information for an operation invocation, relevant as trace information, are the called and calling object's ID, the called and calling method name, and the called and calling class name.

Such invocation information should not be provided as INTROSPECTION OPTIONS. INTROSPECTION OPTIONS are bound to the structures of the system. In contrast, invocation information is typical per-invocation information, meaning that it changes from invocation to invocation. Asking a structure, such as an object, directly for the current invocation is not a good design, as multiple invocations can be executed by the object at the same time.

In most programming languages invocation information are not accessible. A simple solution is to let the invoking operation pass the invocation information as an additional parameter. However, this solution does not work (well), if the implementation of the invoking operation should not be changed and/or interface incompatibilities of trace methods should be avoided (e.g. because they are used from third-party code).

Solution Therefore: Provide access to the the current INVOCATION CONTEXT, an object (or other structure) that contains at least information to identify the calling and called method, object, and class. In a distributed context location information for caller and callee are also required. INDIRECTION LAYERS usually maintain a callstack of runtime invocations, including information like caller, called object, invocation parameters, invoked method scope, and other per-call information. That means, in the context of an INDIRECTION LAYER the INVOCATION CONTEXT essentially is the top-level callstack entry.



A MESSAGE INTERCEPTOR is invoked before the actual operation. It requires the INVO-CATION CONTEXT for logging. The MESSAGE REDIRECTOR pushes a callstack entry for each invocation. From the callstack we can obtain the current INVOCATION CONTEXT. The callstack entry is popped when the invocation is done.

Example Consider again obtaining the INVOCATION CONTEXT for hook operations that are logging getter and setter methods. The hook operations require the name of the invoked method, as well as the object ID. Both can be provided by the INVOCATION CONTEXT: void logSetMethod (String hookType) {

```
InvocationContext ic = getCurrentInvocationContext();
Object obj = ic.getObject();
Method method = ic.getMethod();
String[] params = ic.getParameters();
```

The operation getCurrentInvocationContext gets the top-level entry from the INDIRECTION LAYER'S callstack. The InvocationContext object contains all relevant invocation information.

Note that in this example the hook operation logSetMethod has no callstack entry, as it was not dispatched, but invoked directly. If traces, hooks, or MESSAGE INTERCEPTORS are added to the callstack, we have to overstep their entries to get the originally invoked INVOCATION CONTEXT.

Discussion Providing access to INVOCATION CONTEXTS usually means to provide a convenient API for accessing the INDIRECTION LAYER'S callstack information. Note that in a distributed context, the callstack is running in a remote process. Thus the INVOCATION CONTEXT is usually passed across the network.

Unfortunately, many existing INDIRECTION LAYERS, such as closed virtual machines, do not allow for open access to the callstack information. In such cases, a MESSAGE REDIRECTOR or HOOK INJECTOR can be used for maintaining an additional callstack. This has the liability that all invocations must be additionally sent through this indirection mechanism. Intermediate indirections, such as wrappers, *proxies* [GHJV94], or a middleware's *client proxy* [VKZ02] and *invoker* [VKZ02], can also be used to maintain an additional callstack. These solutions have the liability that INVOCATION CONTEXTS of invocations that bypass these indirections are lost.

The INVOCATION CONTEXT can be given in form of a set of methods on the entity providing the INVOCATION CONTEXT, one method for each information provided. Or an INVOCATION CONTEXT object can be built that contains the whole information. The later alternative has the advantage that the object can be passed easily to other methods, but this variant consumes more memory for the additional INVOCATION CONTEXT objects. Another variant is to put INVOCATION CONTEXT objects directly onto the callstack and reference these objects. This variant requires access to the callstack implementation.

In a wrapper or MESSAGE INTERCEPTOR that intercepts an invocation before it reaches the callee, information about the caller and the originally called scope are of interest (and should be provided as INVOCATION CONTEXTS).

INVOCATION CONTEXTS are especially useful together with indirection techniques. However, if the callstack information cannot be automatically extracted from existing INDIRECTION LAYERS, we have to restructure the system to provide an additional indirection. This costs memory and performance (but if it is used for pure analysis purposes it can be turned off in operational mode).

The remote variant of this pattern is also documented in [VKZ02, VSW02].

Metadata Tags

Context You want to add some information to the trace information that can automatically be extracted from the existing documents, such as the source code.

Problem In a software development context, sometimes some of the relevant information necessary to produce trace information cannot be expressed with the given implementation or design languages' language resources. In other contexts (like reengineering) additional information might be required to produce some trace information. If such information is maintained in external documents, documentation is likely to be forgotten. But often there's no proper language resource or the system cannot be changed. How to add some trace information to an existing system?

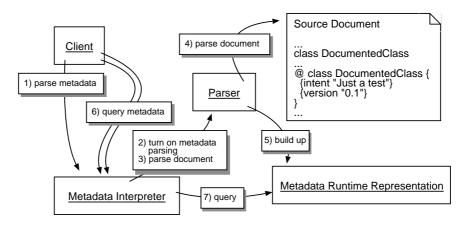
ProblemConsider documenting the intent of a class, that is, a textual description of the requirementsDetailsit fulfills. In many formal programming (and design) languages there is no proper language
resource for this task. But without it we cannot automatically trace which classes realizes
which informal requirements. The class documentation should be extensible. For instance,
you also might want to document the authors of a class and the version number.

If more than one representation of some knowledge about a system exists, consistency of these representations has to be ensured. In the daily business, however, consistency often suffers from time pressure, tight budgets, changes in development teams, differing discipline of developers, and many other problems. For a developer it is usually easier to add a documentation directly to the design or program code than to remember to update a separate documentation (see the self documentation principle [Mey97]).

Details are – in contrast to abstractions – volatile. Because details are going to change, they should not be tangled with abstractions, but put where they will create the least amount of friction [HT99].

Separate documentations are usually not accessible at runtime. The running system cannot provide the information about its realization to its clients. For instance, it would be useful, if a documented version number of a class could be used for runtime version checks.

Solution Therefore: Provide a standard notation for embedding METADATA TAGS in code or formal design documents. Use a language entity that can be distinguished from the other language entities to contain the METADATA TAGS. In these METADATA TAGS provide additional architectural knowledge and documentation. Typically, METADATA TAGS contain hierarchical key/value lists.



A client invokes a metadata interpreter that parses the relevant document(s). The parser builds up a metadata runtime representation that is used for subsequent queries by the client.

Example Consider again documenting intent (and author and version) for Java classes. A simple solution is to embed a special comment notation in the code. As it is a comment, the Java compiler and virtual machine ignore these tags. But a special interpreter can scan the comments for METADATA TAGS and interpret them accordingly. This can be done using the patterns PARTIAL INTERPRETER or PARSE TREE INTERPRETER. Note that in some cases METADATA TAGS should also be exposed at runtime. In such cases, they should not be embedded in comments, but provided with a special special metadata interface. In languages that are extensible with new commands, such as Smalltalk, Tcl, or Lisp, or when using a MESSAGE REDIRECTOR, we can add a new command which is simply ignored by the standard interpretation, and builds up a metadata context, when activated.

Typically METADATA TAGS are described as hierarchical key/value lists; for instance with XML:

```
<class name="DocumentedClass">
<intent> Just a test </intent>
<version> 0.1 </version>
</class>
```

Such formats can easily be structured and extended. In the programming language context often we do not name each tag, as in the XML example above, but use simply brackets, for starting and ending each tag, e.g.:

```
@ class DocumentedClass {
   {intent "Just a test"}
   {version "0.1"}
}
```

```
Discussion The standard language interpreter or compiler does ignore the METADATA TAGS, but special interpretations for extracting trace information can use them. Some entity in an INDIRECTION LAYER understands these METADATA TAGS, whereas the standard INDIRECTION LAYER can also ignore the METADATA TAGS.
```

Note that METADATA TAGS can be embedded in the program that they document, but in some scenarions they can better be stored in a separate file. For example, in the reengineering context, where we usually cannot change the given system, we can only provide METADATA TAGS in a separate file. Also, when METADATA TAGS are used for providing configuration options they are stored in a separate file, because not each installation of the system should have the same configuration.

Usually, at least, we want to be able to name the architectural element which is described by a METADATA TAG, and give a list of key/value pairs. More sophisticated metadata schemes provide additional structuring and dependencies of metadata. Especially, hierarchies of list elements are often used, as for instance nested brackets or nested markup (as possible with XML). Optionally we can provide a name for each metadata element.

Self documentation of the architecture and relevant (missing) TRACE INFORMATION can be embedded in existing documents. However, adding METADATA TAGS in existing documents means that those documents become more complex and less readable for human beings. METADATA TAGS also enable us to put abstractions in code, details in metadata [HT99].

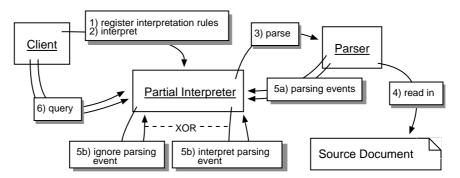
Partial Interpreter

Context You want to extract some trace information from the code or other (formal) source documents.

- Problem A complete parser for the source document's language does not exist, it is too expensive, it has bugs, or it is complicated to extract the relevant information from the created parser's outputs. The relevant information to be interpreted is only a (small) sub-set of the source document's language, and thus, the complexity of the whole language should be avoided in the subsequent interpretation. How to access the trace information in source documents in a simple and extensible way?
- ProblemIn many scenarios only a few language elements are of interest to create a certain architectureDetailsview, all others can be ignored. Consider, for instance, we want to find all classes and inheri-
tance relationships in a C++ program. Then we have to get rid of all other information, such
as method bodies.

In such cases, writing a complete parser for the source document's language is simply too much work. If we are able to reuse an existing, full-fledged parser for the language, we are only interested in a small subset of its outputs. Using a PARSE TREE INTERPRETER which builds up a full parse tree from the source document might be overkill in terms of memory and performance.

Solution Therefore: Provide a PARTIAL INTERPRETER for the source documents language, an interpreter that only understands the specific language elements required for the programming task. Typically a PARTIAL INTERPRETER uses an event-based parsing model, and it interprets the language elements in the order as they appear in the source documents. This can be achieved by using a very simple parser that only raises the respective parsing events, or by selecting specific parsing events from a full-fledged parser's outputs. The language sub-set (i.e. interpretation rules) for selective parsing or interpretation can be defined in a MESSAGE REDIRECTOR.



The client registers the rules for parsing and starts the interpretation. The PARTIAL INTERPRETER retrieves the parsing events and interprets only those parsing events that were registered before. Clients can use the interpreter's runtime state to query the trace information.

Example Consider again writing a PARTIAL INTERPRETER for the C++ language that should find all classes in a file. We build a simple parser that is only able to extract C++ statement beginnings and

endings. In a simple MESSAGE REDIRECTOR we register the symbol "class" to interpret class statements. All other statements are ignored. Then the C++ file is parsed sequentially, and the MESSAGE REDIRECTOR ignores all other statements.

There are some other statements that cannot be ignored because class statements can nest in them, as for instance the C++ namespace statement. Thus we also register "namespace" in the MESSAGE REDIRECTOR. The interpretation of namespace simply invokes the PARTIAL INTERPRETER recursively with the contents of the namespace statement. Thus we find the namespace classes as well. Also the class statement's body has to be interpreted recursively in order to find inner classes. For classes we also have to evaluate the statement's contents to find out the superclass relationship in C++.

- **Discussion** An important part of a PARTIAL INTERPRETER is the underlying parser. There are the following variants:
 - *Build a partial parser:* If there is no existing parser, we can provide a very simple parser that only understands the very basic syntax of the language. It is enough, if it is able to find the beginning and the end of a statement and can read the statements one after another. Then we apply this parser to the source document. It only parses the specified language's subset, and ignores all other statements. For known statements, it also parses the statement's arguments to gather the relevant trace information. For nested statements, the parser can be applied recursively.
 - *Modify an existing parser:* If there is an existing parser, we can possibly modify it to produce a suitable output. Consider a full PARSE TREE INTERPRETER can be used and its implementation can be modified, but either the output is too complex or certain elements should not be parsed. For instance, in interpreted languages we can reuse the language's parser, but certain invocations should not be executed, such as starting the event loop (of a server). Then we write a PARTIAL PARSER by modifying the PARSE TREE INTERPRETER in such a way that it ignores all irrelevant or harmful invocations. It then produces a partial output with only the required language subset.
 - *Generate Events from Existing Parser:* If there is an existing parser, but we cannot change it, we can let it do it's work and then change the outputs:
 - If the parser is an event-based parser, we can send all parsing events to the PARTIAL INTERPRETER and let it ignore the irrelevant events.
 - A PARSE TREE INTERPRETER'S tree can be visited using a *visitor* [GHJV94]. The *visitor* sends parsing events to the PARTIAL INTERPRETER, but only for selected nodes.

A typical implementation of a PARTIAL INTERPRETER USES A MESSAGE REDIRECTOR: in a MESSAGE REDIRECTOR we provide a set of interpretation rules, one for each interesting statement type. The rules' actions are called whenever the corresponding statement occurs in the program text. All statements that are not registered in the MESSAGE REDIRECTOR are ignored. The rules' actions are used to build up a runtime representation of the relevant trace information. The interpretation rules registered for the MESSAGE REDIRECTOR define the subset of the language that the PARTIAL INTERPRETER understands. The rules' actions are responsible from extracting the information from the system. In other words, here we use the MESSAGE REDIRECTOR's "little" language to build a partial version of the original language.

INTROSPECTION OPTIONS can be provided for querying the runtime state of a PARTIAL INTERPRETER.

In interpreted languages it might be beneficial to (re-)use the original language interpreter. To build a PARTIAL INTERPRETER we do not let it evaluate the source document as is, but a only specific parts of it that comply to the interpretation rules. For instance, in the class example above, we would create all the classes at runtime as empty classes. The nice side-effect of this is that we can then use the interpreter's INTROSPECTION OPTIONS to find out the classes' names, superclass relationships, etc., without having to write further interpretation code.

The PARTIAL INTERPRETER does neither add complexity to the system nor influence performance or memory consumption. For conceptually similar languages the pattern is relatively languageindependent, as often a common set of parsing events can be defined. However, the pattern is only applicable if runtime information is not relevant for trace information extraction. Dynamic structures, such as call graphs or object structures, cannot be analyzed.

Known Uses

In this section we discuss some known uses of the pattern language. We rather concentrate on a few interesting technology projections than discussing all known uses; there are simply too many.

Generative Aspect Languages: AspectJ

Aspect-oriented programming copes with tangled code fragments which logically belong to one single module (a concern) but cannot be cleanly modularized by the programming language abstractions. Such code is called crosscutting code. Currently, the most common way to implement aspects are generative environments, such as AspectJ [KHH⁺01], HyperJ [TOHS99], D [Lop97], ComposeJ [W⁺02], or JAC [PSDF01]. These achieve modularization of crosscutting code by new language constructs for expressing aspects. In this section, we briefly discuss how the pattern language is applied in AspectJ. In [Zdu04] we discuss the application of the pattern language in other aspect composition frameworks in depth.

These solutions follow a similar sequence. We will use the example of AspectJ for illustration. The aspects, as well as the points where to apply them (called "joinpoints"), are described in an extended language consisting of a set of additional instruction. This aspect language is added to the code written in the base language. To apply the aspects we require some trace information. First, we need the additional statements written in the aspect language. But we also require the class and method structure, as well as the spots where invocations are sent or received.

A PARSE TREE INTERPRETER parses the program text and uses an interpretation *command* set to interpret these TRACE INFORMATION. During this interpretation a HOOK INJECTOR injects hooks at the respective joinpoints. The aspect language code is replaced by base language primitives (or byte-code instructions of the virtual machine).

At runtime of the woven program, the aspect language is implemented as an INDIRECTION LAYER. The hooks call their implementations in this INDIRECTION LAYER. Hooks together with respective implementations are a static form of MESSAGE INTERCEPTORS.

Usually the adaptation defined in the aspect (in AspectJ called "advice") is only applied when certain conditions are true. These conditions are in AspectJ expressed with "pointcuts." In these conditions, INVOCATION CONTEXT information about the current message flow can be used. Limited INTROSPECTION OPTIONS are offered for instance via the Java Reflection API; these are directly usable in the advice.

In AspectJ the original class implementation can also be extended with so-called introductions. In a generative environment such introductions can also be implemented by injecting hooks into the respective classes using a HOOK INJECTOR.

XOTcl Component Wrapping and Self-Documentation

XOTcl [NZ00] is an object-oriented scripting language that uses the pattern language in various ways, mainly for self documentation, extraction of architecture views, and wrapping. XOTcl is especially designed for component gluing [GNZ00a] (e.g. of legacy component written in other languages). The pattern implementations in XOTcl are also reusable tools to analyze glued component frameworks.

Each object in XOTcl is internally realized as a Tcl *command* that is registered with XOTcl's MESSAGE REDIRECTOR. The MESSAGE REDIRECTOR implements an INDIRECTION LAYER. Thus every call to an XOTcl object passes this dynamic invocation mechanism before it reaches the actual implementation. The implementation of an object can be written in XOTcl itself, but it can also be a *component wrapper* [GZ02] for a component written for instance in C or C++. Trace information can be extracted with various mechanisms:

- There are INTROSPECTION OPTIONS for each architectural element known to the interpreter.
- The current INVOCATION CONTEXT can be queried.
- There are two MESSAGE INTERCEPTORS. *Mixin classes* intercept specific calls to specific objects or classes. *Filters* are methods intercepting all calls to specific objects or classes.
- Tcl provides a variable and command trace mechanism for implementing TRACE CALL-BACKS.

For self-documentation XOTcl provides METADATA TAGS that can be embedded in the program code. These METADATA TAGS can be attached to any architectural element (class, object, package, relationship, constraint, etc.) and describe the architectural element with structured key/value pairs lists. A *command* "@" is used to denote METADATA TAGS. It is simply ignored in the standard interpretation. There are two special interpretations possible: the METADATA TAGS can be turned on at runtime, and a PARTIAL INTERPRETER can be used that only parses the "@" tag plus the described architectural elements (mainly used for automatic documentation of XOTcl code).

Meta-Object Protocols: CLOS

Meta-object protocols [KdRB91] are INDIRECTION LAYERS that provide many hooks to influence the behavior of objects in the application logic. A meta-object imposes behavior over the objects in its control; that is, meta-objects control the behavior of CLOS itself. For instance, the CLOS meta-object protocols enables several ways to optimize or customize the message dispatch mechanisms and creation and destruction of objects.

A kind of MESSAGE REDIRECTOR with MESSAGE INTERCEPTORS is also supported. CLOS offers multimethods as a generic and extensible message dispatch abstraction. These multimethods take the complete INVOCATION CONTEXT of a method into account for dispatching, instead of just the this pointer as in Smalltalk, C++, or Java. Multimethods are specializations of a generic function. When this function is called, it determines which of its multimethods apply and calls them in the appropriate order. The :before methods are called before the primary method is called, and the :after methods are called afterwards. An :around method runs in place of the actual execution it operates over. All these methods are so-called multimethods.

Reengineering with Rigi

Rigi [MOTU93] is a tool for program understanding and reengineering that consists of two major parts: the core components and a user interface. Rigi's core components comprise a C parser for trace information extraction as well as selection, organization, representation and measurement components. In early versions, trace information was extracted using a PARSER TREE INTERPRETER for imperative languages such as C and Cobol. It is also possible to interpret structured documentation in Latex.

The full PARSE TREE INTERPRETER had its problems in a reengineering project for a very large systems called SQL/DS [WTMS95] (because the abstract syntax trees required several hundred megabytes of storage); therefore, the PARSER TREE INTERPRETER was replaced by a PARTIAL INTER-PRETER in later versions (that produced a database with around two megabytes for SQL/DS). Such amounts of data require a project repository because scanning the information and calculating measurements takes considerable time.

The user interface is based on a Tcl/Tk scripting interface: here, the Tcl interpreter is used as an INDIRECTION LAYER to support configuration and extension of the reengineering environment, especially custom graph layouts, metrics and analysis, and subsystem decomposition [TWSM94]. Tcl *commands* and the procedural MESSAGE REDIRECTOR variant of Tcl can be used to provide a dynamic interface for domain-dependent changes that sits between the GUI and the graph editor. Such domain-specific scripts that are triggered as callbacks by the extraction tool are a form of TRACE CALLBACKS for customization of the analysis and layout processes.

In the SQL/DS project [WTMS95] a very simple heuristic for deriving METADATA TAGS was used: product-naming conventions, like the prefix ARI, were used to modularize the system.

Moose Reengineering Environment

Moose [DLT00] is a language-independent reverse engineering framework that mainly extracts trace information for tools based on Moose (CodeCrawler, Gaudi, Supremo). As Moose is a pure analysis tool, the patterns that require modification of existing source documents are not used.

Moose is written in VisualWorks Smalltalk, and, for extracting trace information from Smalltalk code, the VisualWorks parser's output can be interpreted with a PARSE TREE INTERPRETER. This information can be combined with INTROSPECTION OPTIONS derived via the Smalltalk meta-model

(i.e. an INDIRECTION LAYER is used). Moose provides import interfaces for integrating other source languages (Java, C++, Cobol) via two architecture description formats (containing METADATA TAGS), namely CDIF and XMI. Conversion are done using the PARSE TREE INTERPRETER of the SNiff+ parser tool. Internally, a Smalltalk-based generic format is used.

Other Known Uses

In this section we discuss a few technologies that use some our patterns in different way than the use in the technology projections above.

In languages like Java some INTROSPECTION OPTIONS can be derived using the Reflection API; however, some interesting information are not exposed.

Many IDEs add METADATA TAGS to the source code with HOOK INJECTORS. They often use PARSE TREE INTERPRETERS, mostly to achieve syntax highlighting and architectural views. Source Navigator [DOPR03] is an IDE that uses an interesting variant of PARTIAL INTERPRETER to achieve a multi-language mapping: the PARTIAL INTERPRETER first uses an ordinary PARSE TREE INTERPRETER to generate a parse tree which is then transformed into an internal architecture description format that is mapped to each supported language. The architecture description format is then partially interpreted for architecture highlighting.

Automatic documentation tools such as JavaDoc or AutoDoc often use special comment META-DATA TAGS. PARTIAL INTERPRETER extract the embedded metadata. The .NET runtime allows you to add METADATA TAGS in form of custom attributes to the code.

A profiler (a program that calculates a call graph and the amount of time spent in each operation) needs to inject hooks into a program to gather the profile information. Typically this is done with a HOOK INJECTOR during the compilation process. It injects hooks to build an INDI-RECTION LAYER for all operation invocations. Some runtime structures are added to the program that are filled during program execution (and most often written into a profile file that can be evaluated later on). The inserted hooks can call TRACE CALLBACKS. A profiler can also be built with MESSAGE INTERCEPTORS. Note that due to the indirection the profiled times are higher the a non-profiled execution; thus a profiler is mostly used for optimizing the call structure and finding performance problems.

Conclusion

In this paper, we have presented a pattern language of structure and dependency tracing in software systems. The patterns provide a technical infrastructure for tools, languages, language extensions, and frameworks in many different software engineering fields. The patterns are actually used in numerous projects. Note that the individual patterns are often used in other contexts than structure and dependency tracing, extraction, and modification as well. The pattern language contains tightly coupled pattern; however, still many other closely related patterns are to be mined or documented.

Acknowledgments

Thanks to Markus Voelter for his great comments on the pattern language. Many thanks to Steve Berczuk for his attention as a EuroPLoP 2003 shepherd and his detailed and constructive comments. Finally, thanks to the participants of the EuroPLoP 2003 writers' workshop who provided valuable feedback.

References

- [Ber96] S. P. Berczuk. Organizational multiplexing: Patterns for processing satellite telemetry with distributed teams. In J.M. Vlissides, J.O. Coplien, and N.L. Kerth, editors, *Pattern Languages of Program Design 2*. Addison-Wesley, 1996.
- [BMR⁺96] F. Buschmann, R. Meunier, H. Rohnert, P. Sommerlad, and M. Stal. Patternorinented Software Architecture - A System of Patterns. J. Wiley and Sons Ltd., 1996.
- [Bus96] F. Buschmann. Reflection. In J.M. Vlissides, J.O. Coplien, and N.L. Kerth, editors, *Pattern Languages of Program Design 2*, pages 271–294. Addison-Wesley, 1996.
- [DLT00] S. Ducasse, M. Lanza, and S. Tichelaar. Moose: an extensible languageindependent environment for reengineering object-oriented systems. In Proceedings of the International Symposium on Constructing Software Engineering Tools (COSET 2000), Limerik, Ireland, Jun 2000.
- [DOPR03] M. DeJong, E. Odenweiller, S. Polk, and I. Roxborough. The source navigator IDE. http://sourcenav.sourceforge.net/, 2003.
- [GHJV94] E. Gamma, R. Helm, R. Johnson, and J. Vlissides. *Design Patterns: Elements of Reusable Object-Oriented Software*. Addison-Wesley, 1994.
- [GMSM00] J. Garcia-Martin and M. Sutil-Martin. Virtual machines and abstract compilers - towards a compiler pattern language. In *Proceeding of EuroPlop 2000*, Irsee, Germany, July 2000.
- [GNZ00a] M. Goedicke, G. Neumann, and U. Zdun. Design and implementation constructs for the development of flexible, component-oriented software architectures. In *Proceedings of 2nd International Symposium on Generative and Component-Based Software Engineering (GCSE'00)*, Erfurt, Germany, Oct 2000.
- [GNZ00b] M. Goedicke, G. Neumann, and U. Zdun. Object system layer. In *Proceeding of EuroPlop 2000*, Irsee, Germany, July 2000.
- [GNZ01] M. Goedicke, G. Neumann, and U. Zdun. Message redirector. In *Proceeding of EuroPlop 2001*, Irsee, Germany, July 2001.
- [GZ02] M. Goedicke and U. Zdun. Piecemeal legacy migrating with an architectural pattern language: A case study. *Journal of Software Maintenance and Evolution: Research and Practice*, 14(1):1–30, 2002.

- [HT99] A. Hunt and D. Thomas. *The Pragmatic Programmer: From Journeyman to Master*. Addison-Wesley, 1999.
- [KdRB91] G. Kiczales, J. des Rivieres, and D.G. Bobrow. *The Art of the Metaobject Protocol.* MIT Press, 1991.
- [KHH⁺01] G. Kiczales, E. Hilsdale, J. Hugunin, M. Kersten, J. Palm, and W. G. Griswold. Getting started with AspectJ. *Communications of the ACM*, October 2001.
- [KLM⁺97] G. Kiczales, J. Lamping, A. Mendhekar, C. Maeda, C. V. Lopes, J. M. Loingtier, and J. Irwin. Aspect-oriented programming. In *Proceedings of ECOOP*'97, Finnland, June 1997. LCNS 1241, Springer-Verlag.
- [Lop97] C. V. Lopes. *D: A Language Framework for Distributed Programming*. PhD thesis, College of Computer Science, Northeastern University, Dec 1997.
- [Mey97] B. Meyer. *Object-Oriented Software Construction*. Prentice Hall, 2nd edition, 1997.
- [MOTU93] H. A. Müller, M. A. Orgun, S. R. Tilley, and J. S. Uhl. A reverse engineering approach to subsystem structure identification. *Journal of Software Maintenance: Research and Practice*, 5(4):181–204, 1993.
- [NZ00] G. Neumann and U. Zdun. Xotcl, an object-oriented scripting language. In Proceedings of Tcl2k: The 7th USENIX Tcl/Tk Conference, Austin, Texas, USA, February 2000.
- [PSDF01] R. Pawlak, L. Seinturier, L. Duchien, and G. Florin. JAC: a flexible framework for AOP in Java. In *Reflection 2001: Meta-level Architectures and Separation of Crosscutting Concerns*, Kyoto, Japan, Sep 2001.
- [SSRB00] D. C. Schmidt, M. Stal, H. Rohnert, and F. Buschmann. Patterns for Concurrent and Distributed Objects. Pattern-Oriented Software Architecture. J. Wiley and Sons Ltd., 2000.
- [TOHS99] P. Tarr, H. Ossher, W. Harrison, and S. Sutton. N degrees of separation: Multidimensional separation of concerns. In *Proceedings of the 21st International Conference on Software Engineering (ICSE '99)*, Los Angeles, CA, USA, May 1999.
- [TWSM94] S. R. Tilley, K. Wong, M.-A. D. Storey, and H. A. Müller. Programmable reverse engineering. *International Journal of Software Engineering and Knowledge En*gineering, pages 501–520, Dec 1994.
- [VKZ02] M. Voelter, M. Kircher, and U. Zdun. Object-oriented remoting: A pattern language. In Proceeding of The First Nordic Conference on Pattern Languages of Programs (VikingPLoP 2002), Denmark, Sep 2002.
- [VSW02] M. Völter, A. Schmid, and E. Wolff. Server Component Patterns Component Infrastructures illustrated with EJB. J. Wiley and Sons Ltd., 2002.
- [W⁺02] H. Wichman et al. ComposeJ Homepage, 2002. http://trese.cs.utwente.nl/ prototypes/composeJ/.

- [W3C00] W3C. Document object model. http://www.w3.org/DOM/, 2000.
- [WTMS95] K. Wong, S. R. Tilley, H. A. Müller, and M.-A. D. Storey. Structural redocumentation: A case study. *IEEE Software*, pages 46–54, Jan 1995.
- [Zdu04] U. Zdun. A pattern language for the design of aspect languages and aspect composition frameworks. Draft; accepted for publication in IEE Proceedings Software, special issue on Unanticipated Software Evolution, 2004.